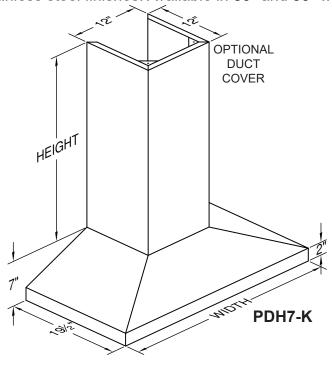
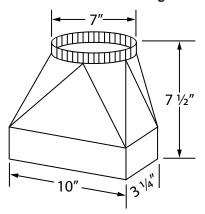
Vent Altooc EUROSTYLE WALL MOUNT RANGE HOOD SPECIFICATIONS

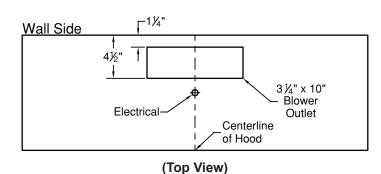
PDH7-K Equipped with GU10 lighting. Not available with heat lamps. Shown with optional duct cover (sold separately). Optional duct covers available in standard and custom sizes. Available in painted and stainless steel finishes. Available in 30" and 36" widths.

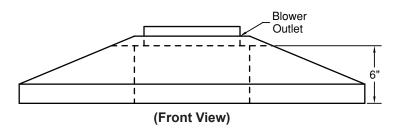


The VP521 transition is available for top vent applications at an additional charge.

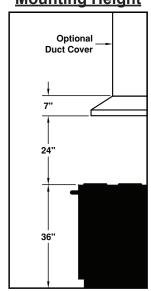


Connection Diagram





Recommended **Mounting Height**



*Recommended mounting height is for optimum performance.

Electrical/Mechanical Specifications For Blower Units

| Model | Volts | Amps | Hz | RPM | CFM SP@0.0" | Equivalent CFM* | CFM SP@0.1" | CFM SP@0.2" | CFM SP@0.3" | Minimum Round Duct Size | Sones# |
|-----------------|-------|------|----|------|----------------|-----------------|----------------|----------------|----------------|----------------------------|--------|
| K250 (Top Vent) | 115 | 3.5 | 60 | 1550 | 250 | 375 | 223 | 220 | 190 | 7" (38 in. ²) | 7.4 |



Hood is available with two halogen lights.

Because the Power Lung® blower uses centrifugal filtration rather than conventional baffle or mesh filters, the Power Lung® blower can handle cooking equipment with higher cubic feet per minute (CFM) requirements and can deliver equivalent CFM much more efficiently than other filtration systems. When comparing the Power Lung® with other blower units made by other manufacturers, use the "Equivalent CFM".

Ratings in accordance with the Standard Test Code by the Energy Systems Laboratory of the Texas Engineering Experiment Station.